# RECHARGEABLE



25.6V

50Ah

LiFePO<sub>4</sub>

1280Wh

# **24LFP50P**

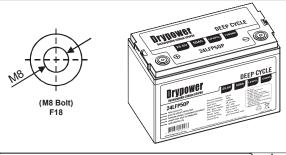
**Rechargeable Lithium Iron Phosphate Battery** 

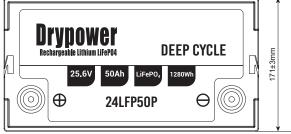
- **HIGH CYCLE LIFE**
- **BUILT IN CIRCUIT PROTECTION**
- **SUPERIOR CHARGE / DISCHARGE EFFICIENCY**
- LOWER TOTAL COST OF OWNERSHIP
- **LONG SERVICE LIFE**


SPECIFICATIONS	
Nominal Voltage	25.6V
Nominal Capacity @5hr Rate	50Ah
Watt-hour	1280Wh
Dimensions  Length  Width  Height	329 ± 3mm 171 ± 3mm 217 ± 3mm
Weight	11.1kg
Internal Resistance (at 1KHz)	≤60mΩ
Charge @25°C Standard Charge Current Maximum Charge Current Max Charge Voltage	10A (0.2C) 50A (1C) 29.2V
Discharge @25°C  Standard Discharge Current  Max. Continuous Discharge  Cut-off Voltage	10A (0.2C) 50A (1C) 20V
Assembly	8\$1P Prismatic
Operating Temp Charge Discharge Storage Operating Humidity Range	0°C ~ +45°C -20°C ~ +60°C -20°C ~ +45°C 5% - 85%
Case Material	ABS
Termination	F18 (M8 Bolt)
Series Connection	Up to 2S
Parallel Connection	No
Barcode	9319632530573



# **DIMENSIONS**

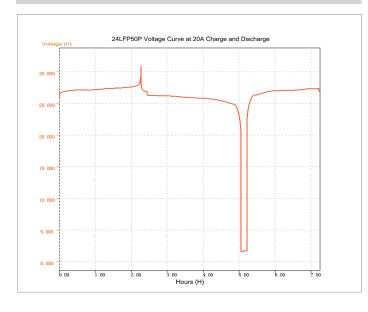


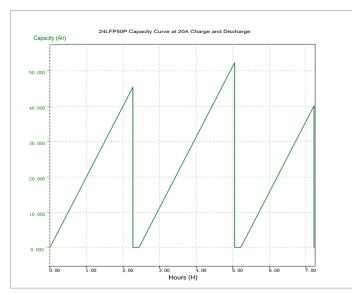


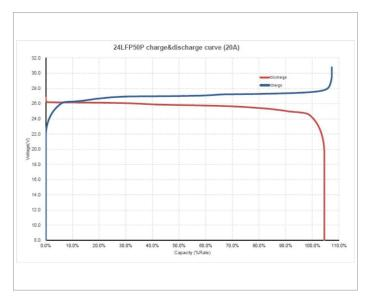


# Drypower

## **CHARACTERISTICS CHARTS**







# **FEATURES & BENEFITS**



#### **High Cycle Life**

>2000 cycles @100% DoD, 20~30°C for effectively lower total cost of ownership.



## **High Energy Density**

Over 2X more energy density at around 1/3 the weight and half the volume of equivalent lead acid.



#### **Superior Discharge Efficiency**

With a consistently flat discharge curve, maintaining good, consistent power delivery for longer.



#### **Built-in Circuit Protection**

Battery Management Systems (BMS) are incorporated to maintain safety and prevent damage.



#### **Better Shelf Life**

12-18+ months thanks to its extremely low self discharge (LSD) rate and no risk of sulphation.



#### **Quickly Recharge**

Save time and increase productivity with less down time thanks to superior charge/discharge efficiency.



## **Wide Operating Temperature Tolerance**

Suitable for use in a wider range of applications where ambient temperature is unusual: from -20°C up to +60°C.

## **BUILT IN PROTECTION**

All Drypower Rechargeable Lithium batteries adhere to strict safety guidelines by incorporating Battery Management Systems (BMS) that include protection components such as:

- Integrated Circuit (IC)
- Thermistor
- MOSFET
- · Protection Circuit Module (PCM)
- Fuse

The BMS in each Drypower battery helps to:

- 1. Maintain safety for users.
- 2. Prevent damage to equipment and property.
- 3. Eliminate concerns about use of the wrong type of charger.
- 4. Minimise the risk of overdischarge causing damage.
- 5. Provide short circuit and overcharge protection.

# SUITABLE APPLICATIONS

Lithium Iron Phosphate can be used in any application that would normally use Lead Acid, GEL or AGM type batteries\*. LiFePO4 in 4S = 12.8V and 8S = 25.6V is closest to Lead Acid equivalents of the lithium rechargeable types.

Suitable applications include caravan, marine, electric vehicles, golf carts & buggies, solar energy storage, remote monitoring, switching applications and more.

\*Exceptions may apply so please consult with a Drypower technical expert for more information regarding your application.

# **CAUTIONS**

- Do NOT short circuit, crush or disassemble.
- Do NOT heat or incinerate.
- Do NOT immerse in any liquid.
- Only use a Drypower approved LiFePO4 charger.
- Store at 50% capacity. Recharge every 3 months. The storage area should be clean, cool, dry and ventilated.
- Maximum 2 units in series. No parallel connection allowed.

Tampering and/or unauthorised removal of cover plate will void warranty.

Performance may vary depending on application. All specifications are correct at time of creation. All specifications and operation conditions contained in this datasheet are subject to change or improvement without prior notice to the user. This data is for evaluation purposes only. No guarantee is intended or implied by this data. For clarification and updated information, please contact us • Aug2020