Drypower Gel

PURE GEL HIGH POWER

12V

151Ah

SLA

GEL Deep Cycle

12PLG155FTTS-FR

Rechargeable Pure Gel Lead Acid Battery

SPEC	JIFIC	CATI	10	VS
------	-------	------	----	-----------

Nominal Voltage		12V
Nominal Capacity		
20 hour rate	(7.55A to 10.50V)	151Ah
10 hour rate	(15.0A to 10.80V)	150Ah
5 hour rate	(25.5A to 10.20V)	127.5Ah
1 hour rate	(90A to 9.60V)	90Ah
1C rate	(150A to 9.60V)	75Ah

Weight Approx. 49kg

Internal Resistance (at 1KHz) Approx. $4.5m\Omega$

Maximum Discharge Current (5 secs) 1500A

Charge Methods at 25°C

Cycle Use Charging Voltage Coefficient -5.0mV/°C/Cell	14.4V to 15.0V
Maximum Charging Current	45A
Standby Use	

13.5V to 13.8V

Coefficient -3.0mV/°C/Cell

Operating Temperature Range

Float Charging Voltage

Charge	-15°C to 40°C
Discharge	−15°C to 50°C
Storage	-15°C to 40°C

Charge Retention (Shelf Life) at 20°C

• ,	
1 month	98%
3 months	94%
6 months	85%

Case Material UL94 V-0 Flame Retardant

Termination F18 (M8 Bolt)

Description of Torque Value of Hardware for the Terminals

Recommended Torque Value	M6: 7 N-m (71kgf-cm)
Max. Allowable Torque Value	M6: 9 N-m (92kgf-cm)

Design Life

Classified as a non-spillable battery. Approved for transportation by:

- Air (IATA/ICAO provision A67)
- Road

Barcode

• Sea (per IMDG Special Provision 238)



12 years

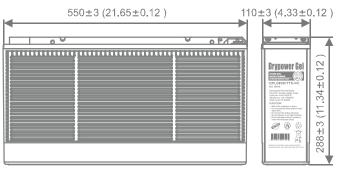


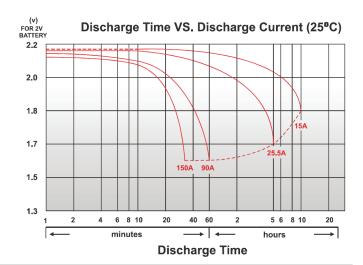
DIMENSIONS

mm (inch)

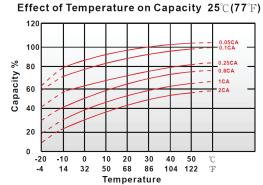


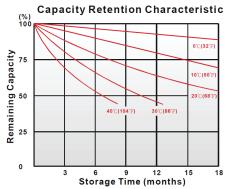


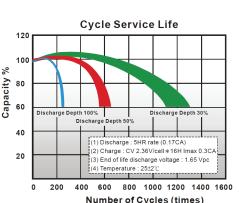


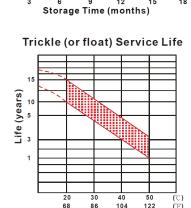


CHARACTERISTICS CHARTS









Ambient Temperature

FEATURES & BENEFITS

- Industry leading 99.99% pure lead content for superior service life and dependable performance.
- Gel compound contains more electrolyte that is more evenly distributed across the battery, producing stable output throughout its service life, minimising sulphation and significantly improving standby life.
- Low internal resistance for optimum charge and discharge efficiency.
- Maintenance free technology and non-spillable design.
- Better suited for more extreme operating temperatures.
- Manufactured by Kung Long Battery (KLB) at facilities in Taiwan and Vietnam. KLB is a leading manufacturer and complies with relevant international quality standards including ISO9001, CE ETL9000, UL1989, OHSAS18001 and ISO17025. KLB supports Green Sustainable supply chain practices.









PERFORMANCE DATA

Discharge Rates in Watts to Various End Voltages at 25°C (77°F) End Voltage 1.80V 1.85V 1.75V 1.70V 1.67V 1.65V 1.60V Time 330 405 456 489 499 509 520 min 30 197 241 272 291 297 303 310 min 60 164 175 182 186 187 188 189 min 93.2 95.8 120 88.3 98 98.8 99.7 101 min 73.8 76.5 78.5 79.2 80 80.8 180 min 70.2 240 min 57.5 60.3 62.2 63.7 64.2 64.8 65.5 300 48.8 min 51.3 53.2 54.3 54.7 55.2 55.7 480 35.7 36.7 38.2 39.2 39.5 39.8 40.2 min 600 min 29.3 31.2 31.8 32.3 32.50 32.7 32.8 1200 min 15.8 16.8 17 17.2 17.3

Discharge	Discharge Rates in Amperes to Various End Voltages at 25°C (77°F)							
Time	End Voltage	1.85V	1.80V	1.75V	1.70V	1.67V	1.65V	1.60V
15	min	193	234	261	280	285	291	298
30	min	107	132	148	159	162	165	169
60	min	82.7	89.9	92.7	94.8	95.6	96.4	97.5
120	min	43.7	49.6	52.1	53.9	54.6	55.4	56.4
180	min	32.4	37.2	39.1	40.5	41	41.6	42.3
240	min	27.4	30.1	31.4	32.4	32.7	33.1	33.5
300	min	23.7	25.6	26.6	27.4	27.6	27.9	28.1
480	min	16.60	17.5	18	18.3	18.4	18.6	18.7
600	min	14.4	15	15.2	15.4	15.6	15.8	16
1200	min	7.25	7.5	7.78	7.82	7.9	7.97	8.02

All data on the spec. sheet is an average value:

The tolerance range : $X < 6min (+15\% \sim -15\%)$, $6min \le X < 10min (+12\% \sim -12\%)$, $10min \le X < 60min (+8\% \sim -8\%)$, $X \ge 60min (+5\% \sim -5\%)$

Aug2020

Performance may vary depending on application. All specifications are correct at time of creation. All specifications and operation conditions contained in this datasheet are subject to change or improvement without prior notice to the user. This data is for evaluation purposes only. No guarantee is intended or implied by this data. For clarification and updated information, please contact us.